

#### **Euro Themes**

# Greece: The election and a new megacycle

The 21 May general election lies in the balance, but we do not expect a new government to undo the advances achieved since 2015. The macro and public finance outlook support the case for rating upgrades. We have positive cross-asset views at the start of what could be a new megacycle for Greece.

- Greece's ruling conservative New Democracy party has a lead of five to six points in the polls
  ahead of Syriza, the radical left opposition party, ahead of the general election on 21 May.
  Current electoral laws generate a multitude of possible outcomes, complicating the nearterm path. But the scope for radical policy discontinuity is much smaller than in 2015,
  thanks to a broad move in Greek politics towards the centre ground.
- The Greek economy recovered strongly from the COVID-19 recession, outperforming most euro-area (EA) peers in 2021-22. Solid growth, a low-for-long average cost of public debt, and an expected return of primary surpluses should lead to a sizable decline in the government's debt-to-GDP ratio and in the gap between Greece and other highly indebted EA countries. Greece's large current account deficit reflects cyclical and structural features of its economy, rather than implying that gains in competitiveness since 2010 have been lost, in our view.
- Attainment of investment grade (IG) status could be a powerful tailwind for government bonds. S&P recently changed Greece's outlook to positive and an upgrade seems likely

This document is intended for institutional investors and is not subject to all of the independence and disclosure standards applicable to debt research reports prepared for retail investors under U.S. FINRA Rule 2242. Barclays trades the securities covered in this report for its own account and on a discretionary basis on behalf of certain clients. Such trading interests may be contrary to the recommendations offered in this report.

Barclays Capital Inc. and/or one of its affiliates does and seeks to do business with companies covered in its research reports. As a result, investors should be aware that the firm may have a conflict of interest that could affect the objectivity of this report. Investors should consider this report as only a single factor in making their investment decision.

This research report has been prepared in whole or in part by equity research analysts based outside the US who are not registered/qualified as research analysts with FINRA.

<sup>(i)</sup> This author is a debt research analyst in the Fixed Income, Currencies and Commodities Research department and is neither an equity research analyst nor subject to all of the independence and disclosure standards applicable to analysts who produce debt research reports under U.S. FINRA Rule 2242.

(ii) This author is a member of the Fixed Income, Currencies and Commodities Research department and is not an equity or debt research analyst.

FOR ANALYST CERTIFICATION(S) PLEASE SEE PAGE 16.

FOR IMPORTANT EQUITY RESEARCH DISCLOSURES, PLEASE SEE PAGE 16.

FOR IMPORTANT FIXED INCOME RESEARCH DISCLOSURES, PLEASE SEE PAGE 17.

Completed: 15-May-23, 18:28 GMT Released: 16-May-23, 05:00 GMT Restricted - External

# **FOCUS**

#### **FX Strategy**

#### Themistoklis Fiotakis(i)

+44 (0) 20 7773 2002 themos.fiotakis@barclays.com Barclays, UK

#### Lefteris Farmakis(i)

+44 (0) 20 3555 6549 lefteris.farmakis@barclays.com Barclays, UK

#### **Economics**

#### Silvia Ardagna(ii)

+ 44 (0) 20 7773 1715 silvia.ardagna@barclays.com Barclays, UK

#### **Rates Strategy**

#### Max Kitson(i)

+44 (0) 20 3134 1456 max.kitson@barclays.com Barclays, UK

#### **European Equity Strategy**

#### **Emmanuel Cau, CFA**

+44 (0)20 3134 0475 emmanuel.cau@barclays.com Barclays, UK

#### **Credit Strategy**

#### Soren Willemann(i)

+44 (0) 20 7773 9983 soren.willemann@barclays.com Barclays, UK within the next year. Other rating agencies could follow suit. Inclusion in IG indices may still be some time away, but the market may price that prospect well in advance, if Portugal's experience in 2017 is any guide.

- A new megacycle would likely provide a further boost to Greek equities, which have had a strong run in light of positive EPS revisions. A continuation of structural reforms, postelection, could bode well for the market, given its bias to Financials and domestic cyclicals.
- Greek CDS trade wide to cash, both relative to history and relative to other European sovereigns. To express a positive **credit** view on Greece, selling protection appears more attractive, in particular for shorter tenors.

## A third economic megacycle?

Themos Fiotakis, Lefteris Farmakis

Greece is not a typical economy that goes through 7-8 year cycles, at least not in a way that is impactful for observers outside Greece and investors. Instead, its post-WW2 economic history has been marked by two megacycles, deeply linked to structural forces and political choices:

#### The first megacycle...

The first megacycle took place between the 1950s and the mid-1970s. In 1950, Greece was coming out of its bloodiest decade in history. What with World War 2, an interwar famine and a protracted deadly post-war civil conflict, Greece lost one of the largest shares of its population during the 1940s globally.

In the aftermath, the Greek economy was devastated. In the months before the civil war had even started, former US Emissary to Greece Paul Porter wrote: "Today an almost forgotten American mission has got to perform a miracle... The miracle is to save Greece from economic disintegration.... The whole country, from top to bottom is in the grip of a grey, unrelieved, profound lack of faith in the future...". Even after the end of the civil war, Figure 1 shows that life expectancy in Greece was low – a result of economic strain and poor healthcare and sanitation conditions.

The arrival of foreign aid – mainly as a result of the Marshall Plan – coupled with protectionist industrial and foreign exchange policies, as well as foreign economic supervision, produced an economic miracle: Greece, albeit from a low base, posted years of growth rates seen mainly in rapid growth emerging economies of the time such as South Korea. It is estimated that Greece received a sum of \$700mn, the sixth largest beneficiary of the 'European Recovery Program'.

Greek living conditions had started to resemble those in modern western societies as early as the mid-1970s.

#### ... then a protracted slump preceding the second megacycle

This first megacycle was followed by a protracted slump in activity, which lasted until the early 90s. Despite improved living conditions, politics were exceptionally unstable and democratic institutions frail. After the collapse of the Greek military dictatorship in the aftermath of the Cyprus crisis, Greek politicians decided to accelerate Greece's EU entry, despite clear economic fragilities. The thinking was deeply political, as the EU was seen as a long-term anchor for democratic institutions (which indeed it became).

The lifting of industrial policies and protectionism (coupled with global oil and inflation shocks) led to a process widely known as 'premature de-industrialisation'. The tradeable sector had

<sup>&</sup>lt;sup>1</sup> Paul Porter, 20 Sep 1947, "Wanted: A Miracle in Greece"

grown mostly to attend the needs of the rapidly growing domestic economy and by no means was ready to compete in international markets. The combination of shocks led the traded sector into crisis – parts of it shrinking and other parts nationalised as part of a broader rescue plan.

Equally, however, this period laid the ground for Greece's second megacycle. The arrival of structural funds from the EU, depreciation of the drachma, deep infrastructure investment and convergence policies soon led to the resumption of growth. Starting intermittently from the mid-80s but accelerating in earnest after the signing of the Maastricht Treaty in 1992, the Greek economy had grown more than five-fold as a share of the German economy by 2008 (Figure 2).

At the end of this second megacycle, Greece had built substantial imbalances. Reliant on increasing amounts of government borrowing and external funding, operating at an uncompetitive cost level and consuming an unreasonable share of potential income, the economy was setting itself up for the 2010-2019 collapse, which is a relatively fresh market memory.

Again, as a share of the German economy, the Greek economy almost halved over a decade, including in nominal terms.

FIGURE 1. First mega cycle in the 50s...

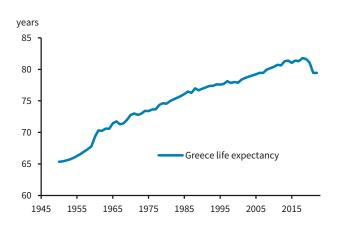
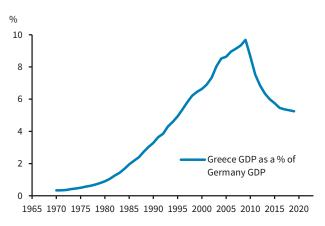


FIGURE 2. ... followed by a second since the late 70s



Source: Haver Analytics, World Bank, Barclays Research

Source: Haver Analytics, World Bank, Barclays Research

#### A potential third megacycle

Today, we think Greece has the opportunity for a third megacycle given three key dynamics:

Global services are becoming more tradeable, giving Greece a good chance to build an
internationally competitive sector for the first time in its post-war history. Specifically,
global trade in services are increasingly tradeable and are outperforming goods in terms of
global trade growth (particularly if we exclude the one-off COVID-19 boom in goods trading)
(Figure 3).

This trend accelerated during the years of the Greek crisis and Greece is now catching up to it. Services constitute a good 75-80% of GDP for Greece (Figure 4). Greece is hence much more likely to be competitive in its areas of comparative advantage (tourism, real estate, transportation, IT, clean energy, healthcare) than to build a new auto manufacturing industry.

2. The issues facing Europe as a whole (energy security, energy transition, protectionism from China and the US) are reducing the focus on intra-European budget frictions and introducing a new focus on cross-EU policies set to address the challenges ahead.

3. Greece is starting from a low level of activity (a large output gap), with much fewer imbalances than in the past, benefiting from structural reforms and infrastructure investment and in receipt of NGEU funds, which in their current form will be levered to reach up to €60bn – which is extremely large in the context of the size of the Greek economy (c.€200bn).

FIGURE 3. Services are increasingly tradable...

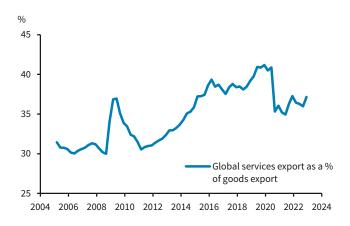
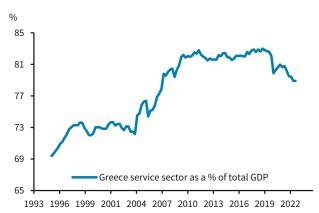


FIGURE 4. ... and should support the Greek economy



Source: Haver Analytics, OECD, Barclays Research

Source: Haver Analytics, Barclays Research

Can Greece capitalize on these dynamics, given its many institutional and cost disadvantages? Figure 5 shows the spikes in FDI in both manufacturing and services in the last two years. There is clearly a sense that Greece is directly investable to a greater extent than in its recent past, and certain big deals in the technology and payments sector are pointing that way. In consequence, there seems to be more than just COVID-related growth base effects in Greece's rapid post-pandemic recovery. Sustaining this momentum will be key to entering yet another multi-year high-growth megacycle (Figure 6).

The incumbent government should also be credited for this surge in investment – market confidence is a sign of investor-friendly policies. It is thus no accident that many rating agencies are waiting for the election result and its implications for political stability and reform momentum before a critical potential upgrade to investment grade.

As we discuss below, the election is not risk free, but we believe the risks are not too likely nor unmanageable. Overall, we still see Greek convergence to other highly rated peripheral bond markets (eg, Portugal) as a key investment thesis for 2023.

FIGURE 5. FDI has increased in the past two years

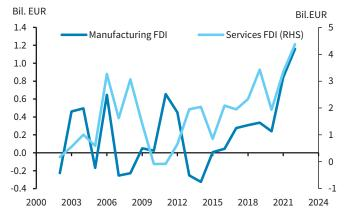
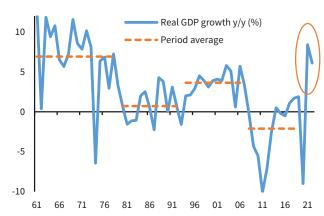


FIGURE 6. The beginning of a third mega-cycle?



Source: Haver Analytics, Barclays Research

Source: Haver Analytics, Barclays Research

# Political overview: Complicated near-term path but low tail risks

Themos Fiotakis, Lefteris Farmakis

The Greek general election on 21 May is attracting market attention once more. The current (almost) proportional electoral laws generate a multitude of possibilities, complicating the near-term path somewhat. That said, the scope for radical policy discontinuity is much smaller than in 2015 across scenarios, thanks to the broader move of Greek politics towards the centre ground. In what follows e detail the main paths opening up after the 21 May elections and explain why they all imply low tail risks, in our view.

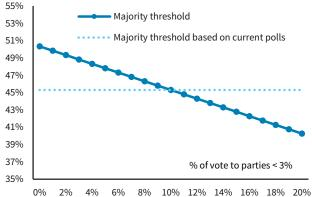
Greece's current proportional electoral laws include a 3% minimum threshold for a party to enter parliament (Figure 7). This makes the majority threshold in the 300-member parliament a function of the share of the vote that goes to parties unable to make that threshold. On current opinion polls this is around 45%, too high for any party to have a realistic chance of forming a majority on its own (Figure 8).

Opinion polls have reverted to a picture similar to that prevailing just before the train accident in late February. The ruling centre-right New Democracy party (ND) leads by c. 34.5% (assuming a proportional allocation of the undecided vote) versus c. 29% for second-place left-wing SYRIZA. Following the disqualification of a Golden Dawn-offspring party by the Supreme Court, opinion polls point to a six-party parliament, Figure 9.

FIGURE 7. Electoral systems in Greece's upcoming elections

	Elections on 21 May	Elections beyond 21 May		
Electoral system	Proportional	Enhanced proportionality		
Threshold to enter parliament	3% of national vote	3% of national vote		
Majority premium	No premium	20 seats (if at least 25% of votes) + 1 seat every 0.50% increment in the 25%-40% (for a maximum total of 50 seats)		

FIGURE 8. Majority threshold too high for 21 May election...



Source: Barclays Research, Greek polling companies Source: Barclays Research

> Based on recent opinion polls, we note three main possibilities: 1) an ND-led coalition government (centre-left PASOK being the only potential partner), 2) a SYRIZA-led coalition government with some of the smaller parties, and 3) a snap election (this time with New Democracy's newer electoral law replacing simple proportionality – more on that below). Our base case is that a snap election will be necessary, given the low likelihood of any of the coalition options presented below.

A coalition between ND and PASOK has been all but ruled out by both parties as regards the 21 May elections<sup>2</sup>. It could still arise, in our view, particularly if the combination results in a comfortable majority between the two but current polls do not point to this outcome as being very likely. At any rate, this outcome entails almost complete policy continuity with the outgoing government for all intents and purposes.

A coalition led by second-place SYRIZA would require the co-operation of PASOK plus one (or more) of MERA 25 or the Communist party (KKE). The more or less necessary presence of centrist PASOK but also a much less radical SYRIZA relative to 2015 arguably limit the degree of policy discontinuity with the last four years, even as policy priorities are likely to shift somewhat.

All three smaller parties have ruled out participating in a such a coalition with varying degrees of assertiveness, with KKE historically the least receptive to coalitions with ideologically nonaligned parties3. Radical left-wing MERA 25, led by ex-finance minister Varoufakis, has also ruled out participation<sup>4</sup>, but itself may also be a fairly incompatible partner to a much more centrist PASOK. All in all, such a scenario does not look particularly likely at present.

A variant of the above scenario that has been discussed in the press⁵ is a short-lived/limited scope SYRIZA-led coalition government with the aim of reintroducing simple proportionality (this was replaced by ND in 2020). In theory, this scenario is in the interest of all smaller parties as it maximises their parliamentary presence. This could even include smaller right wing party 'Elliniki Lisi' (EL), which would probably be incompatible with a more organic coalition but could facilitate this short-lived variant (especially if PASOK, which voted against simple proportionality in 2016, together with ND fall short of the 150 majority threshold).

16 May 2023 6

https://www.ekathimerini.com/news/1210262/skertsos-rules-out-nd-pasok-coalition-blames-socialist-leader/

https://morningstaronline.co.uk/article/w/communist-party-greece-rules-out-coalition-ahead-greek-elections

https://www.ekathimerini.com/news/1210540/mera25-not-here-to-become-mr-tsipras-ministers-says-varoufakis/

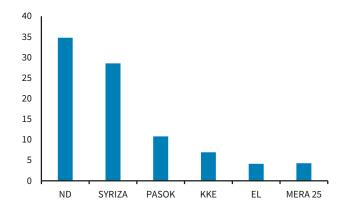
https://country.eiu.com/article.aspx?Country=Greece&articleid=1543071737&subsubtopic=Election+watch&subtopic=F orecast

But for an immediate return to simple proportionality, a super-majority of 200 out of 300 MPs is required, which does not seem attainable unless ND materially underperforms current opinion polls and PASOK turns in favour only a few years after voting against it. What is more, it is unclear whether changing the rules of the game once more will afford political gains in the near term, particularly as it increases the risk of protracted instability. Thus, this scenario is also fairly unlikely, in our view.

If all the above fail, a snap election would follow soon after, with 2 July already touted as a likely date<sup>6</sup>. That election would be run with the 'enhanced proportionality' system the outgoing government passed in 2020, according to which the first party receives a bonus. This starts from 20 seats if it has 25% and then increases by one seat for every extra 0.5% vote share, with a maximum bonus of 50 seats (Figure 7). The 3% threshold for entry in parliament remains in place. Figure 10 shows that majority is likely to require a score of c. 38% for the first party.

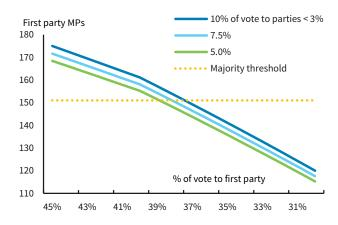
There is a general presumption that simple proportionality implies fragmentation (as a lack of majority is more or less a given), while a less proportional system tends to favour the front-runners. On this basis, a snap poll would likely solidify the advantage of the first party; in this instance ND, according to opinion polls. Whether this is enough for a majority is a different issue. But either way, a government without ND becomes much harder to form. Accordingly, an ND-led government is a very strong base case in case of a snap election, in our view.

FIGURE 9. ..according to opinion polls



Note: The chart presents an average of the last round of polling by Greece's main pollsters, allocating the undecided vote proportionally to each party. Source: Barclays Research, Greek polling companies

FIGURE 10. The majority threshold in a snap poll is c. 38%



Source: Barclays Research

# Economic and public finance outlook brightens

Silvia Ardagna

#### A robust post-COVID economic recovery

The Greek economy outperformed most euro area (EA) peers in 2021-22 and recovered strongly from the COVID-19 recession (Figure 11). Real GDP had recovered to 2019 levels by Q3 21 and is now c.6% above it – a level it would have reached if 2020-22 growth had equalled the 2017-19 average.

The current government and the IMF forecast real growth to remain robust and higher than the EA average, as Greece continues to close the economic gap opened up during the European sovereign crisis (Figure 12).

<sup>6</sup> https://greekcitytimes.com/2023/03/07/greek-election-2023-may-21-and-july-2-are-the-most-likely-dates-as-april-is-ruled-out/https://greekcitytimes.com/2023/03/07/greek-election-2023-may-21-and-july-2-are-the-most-likely-dates-as-april-is-ruled-out/

The drivers of future growth are expected to be exports and business investment, the latter supported by NGEU funds (€17.7bn in grants and €12.7bn in loans that can be levered up to €60bn). These funds will be allocated to 106 investment measures related to the green and digital economy, and dozens of reforms.

FIGURE 11. The Greek economy outperformed euro area peers in recovering from the COVID-19 recession

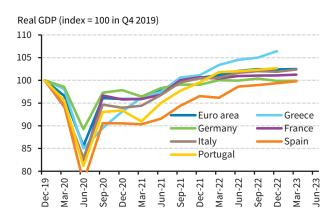
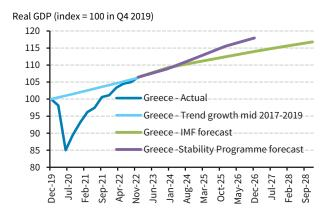


FIGURE 12. Real GDP is back to the pre-pandemic trend level and its rapid growth is expected to continue



Source: Eurostat, Barclays Research

Source: Eurostat, Barclays Research

#### A feasible public debt reduction path

Robust real growth is a pillar of a sustained decline in Greece's government debt/GDP ratio, which fell to 172% of GDP at end-2022 from a peak of 206%, and which is forecast to fall to c. 140% of GDP at the end of 2028 (Figure 13). Near-term inflation, the cost of government debt remaining low (1.8-2%), and a primary surplus peaking at 2% of GDP are other factors driving down public debt (Figure 14).

FIGURE 13. Greek public debt is set to decline sharply with...

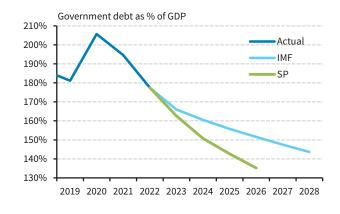
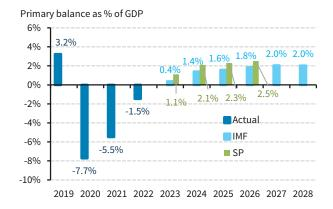


FIGURE 14. ...a return of primary surpluses



Source: Eurostat, IMF, Barclays Research

Source: Eurostat, IMF, Barclays Research

In our view, the assumptions underpinning the public debt reduction path seem feasible: given the low average cost of public debt, it would take a severe negative nominal growth shock and/or a large deterioration of the fiscal balance for public-debt-to-GDP to increase. For example, with the average cost of government debt at c. 2%, government debt would remain at the 2022 ratio of 172% of GDP even with sizable primary deficits (between 4.9-1.7% of GDP) if nominal growth were to remain in the 3-5% range (Figure 15).

FIGURE 15. A combination of pretty negative growth, fiscal and interest rate shocks would be needed for Greek public debt not to decline in the coming years

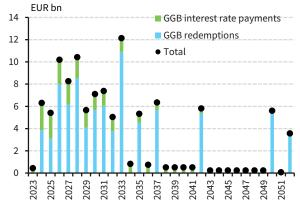
Government Debt/GDP = 172%		Nominal interest rate paid on entire stock of debt (%)							
		0	1	2	3	4	5	6	7
Nominal GDP growth (% y/y)	-2	3.5	5.3	7.0	8.8	10.5	12.3	14.0	15.8
	-1	1.7	3.5	5.2	6.9	8.7	10.4	12.2	13.9
	0	0.0	1.7	3.4	5.2	6.9	8.6	10.3	12.0
	1	-1.7	0.0	1.7	3.4	5.1	6.8	8.5	10.2
	2	-3.4	-1.7	0.0	1.7	3.4	5.1	6.7	8.4
	3	-5.0	-3.3	-1.7	0.0	1.7	3.3	5.0	6.7
	4	-6.6	-5.0	-3.3	-1.7	0.0	1.7	3.3	5.0
	5	-8.2	-6.6	-4.9	-3.3	-1.6	0.0	1.6	3.3
	6	-9.7	-8.1	-6.5	-4.9	-3.2	-1.6	0.0	1.6
	7	-11.3	-9.6	-8.0	-6.4	-4.8	-3.2	-1.6	0.0
	8	-12.7	-11.1	-9.6	-8.0	-6.4	-4.8	-3.2	-1.6

Source: Eurostat, IMF, Barclays Research

In addition to the favourable low-for-long average cost of government debt locked in with the official sector lenders, the long-term maturity profile reduces significantly near-term funding needs. As is well known, only about one-third of Greek government debt stock is held by the private sector, and GGB redemptions average c.€5bn per year over the coming five years (Figure 16).

Two-thirds of the stock of government debt is held by the official sector (EFSF, ESM, bilateral loans with European governments, while Greece has repaid the IMF loan), with repayments of c.€2bn per year for more than 10 years (Figure 17).

FIGURE 16. GGBs redemptions average c.€5bn per year over the coming five years



Source: Bloomberg, Barclays Research Source: ES

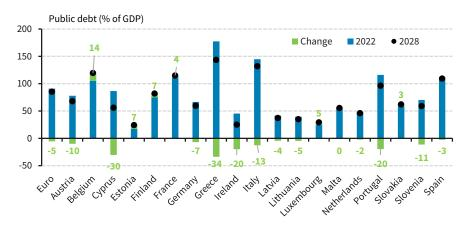
FIGURE 17. The long maturity of the EFSF and ESM loans limit Greece's funding needs in coming years



Source: ESM, Barclays Research

Finally, future debt dynamics compare favourably to peers. By the end of 2028, the public debt gap between Greece and other high-debt EA countries is set to shrink. Based on IMF projections, government debt as a share of GDP in Greece will be declining much faster and be about 12ppt/48ppt of GDP higher than Italian/Portuguese ratios (vs 32ppt/61ppt in 2022), respectively (Figure 18).

FIGURE 18. The public debt gap between Greece and euro area peers is expected to fall

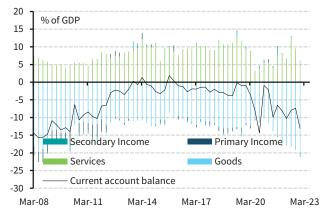


Source: Eurostat, Barclays Research

#### The return of a current account deficit

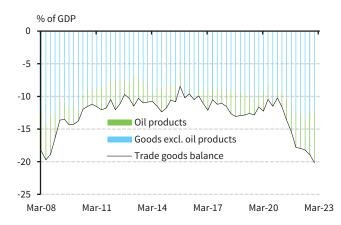
One potential vulnerability of the Greek economy is the return of a sizable current account deficit, which averaged 9% of GDP in 2022 up from 1.5% of GDP in 2019. This is the result of a large deficit in the goods trade balance, only partially offset by a surplus in the services balance (Figure 19). We do not downplay the risk of a large persistent current account deficit, but the recent trend is partly cyclical and partly structural, and does not necessarily reflect a loss in competitiveness.

FIGURE 19. The return of a large current account deficit...



Source: Eurostat, ELSTAT, Barclays Research

FIGURE 20. ...is partly due to the energy crisis

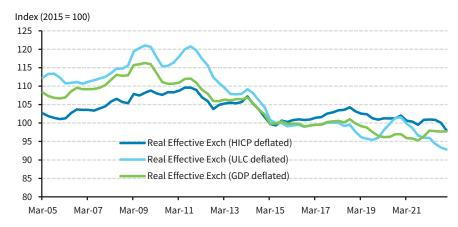


Source: Eurostat, ELSTAT, Barclays Research

#### In particular, we note that:

- 1. The negative terms of trade shock worsened the trade good balance significantly, with the net trade of oil products contributing to about 40% of the total goods deficit in Q4 22, versus 22% on average since early 2008 (Figure 20).
- 2. The sizable reduction of the current account deficit during the euro-area sovereign crisis was triggered by the very large contraction in economic activity. As growth resumes, a trade deficit in goods is to be expected.
- 3. Finally, a deficit in the goods balance and a surplus in the services balance is a structural feature of the Greek economy, reflecting the specialization in the service sector we discussed above, and it does not necessarily reflect a loss of competitiveness. In fact, various measures indicate the competitiveness gains Greece achieved since 2010 have not been lost (Figure 21).

FIGURE 21. Greek gains in competitiveness versus 37 main trading partners have not been lost



Source: ECB, European Commission, Haver Analytics, Barclays Research

### Greek sovereign rating: IG status in the pipeline

Max Kitson

The upcoming elections are, in our view, the main event standing in the way of the long-awaited upgrade of Greece's sovereign rating to investment grade (IG). On 21 April, S&P changed the outlook on Greece's BB+ sovereign rating to positive, citing its "strong track record of implementing structural reforms", as well as faster-than-expected narrowing of the budget deficit. An upgrade by S&P following the change of outlook would result in Greece achieving an IG rating with the agency. In terms of the timeline for an upgrade, S&P flagged in its report that "we could raise our ratings on Greece within the next 12 months if fiscal discipline is maintained over our forecast period through 2026".

One potential risk to Greece's path to an IG rating would be an election outcome marking significant policy discontinuity. We have explained that we think the risks in this respect are low, and S&P seems to concur: "We believe NGEU programs and the available RRF funds, as well as the tangible benefits of significant progress made in restructuring the economy over the past decade, firmly incentivise the next administration to continue implementing structural reforms, regardless of the electoral outcome". All in all, assuming broad policy continuity following the elections, an S&P upgrade would appear to be on the cards either at its next scheduled review in October, or otherwise at its first review of the year in 2024.

FIGURE 22. Greek sovereign rating: timeline of upcoming reviews

Date	Agency	Rating/outlook
9-Jun	Fitch	BB+, stable
8-Sep	DBRS	BBH, stable
15-Sep	Moody's	Ba3, positive
20-Oct	S&P	BB+, positive
1-Dec	Fitch	BB+, stable

Source: S&P, Fitch, Moody's, DBRS, Barclays Research

Besides S&P, attainment of an IG rating with Fitch/DBRS is potentially also not too far away: both agencies rate Greece just one notch below IG, albeit with stable outlooks. Fitch will next review Greece on 9 June, and DBRS on 8 September. We see a meaningful likelihood that these

agencies follow S&P's lead by changing the outlook to positive, in turn potentially paving the way for upgrades into IG territory over the subsequent year or two (an immediate upgrade to IG with no preceding change in outlook is not impossible, though we do not view this as overly likely given the typical behaviour of rating agencies).

Regarding Moody's, attainment of an IG rating will probably take longer: Moody's currently rates Greece three notches below IG (at Ba3), albeit with a positive outlook (assigned in March). While it would typically take a rating agency a number of years to raise a sovereign's rating by three notches, one possibility would be for Moody's to implement a multi-notch upgrade at a future review, enabling faster attainment of IG status (as a precedent, in March 2019 Moody's upgraded Greece by two notches, from B3 to B1). That said, Moody's has been something of a laggard with regards to euro area periphery country upgrades since the region's debt crisis.

Achievement of IG status would result in Greece becoming eligible for IG bond indices. For Bloomberg's IG indices, the middle rating of S&P, Fitch and Moody's must be IG (in effect meaning that the sovereign needs an IG rating with two of the three agencies). In a similar vein, FTSE's Eurozone Government Broad IG index requires at least two IG ratings from S&P/Fitch/Moody's. While this means that index inclusion could still be a year or so away, we think the market may price that prospect well in advance.

FIGURE 23. We think attainment of IG status by Greece could encourage significant further relative outperformance of GGBs



Source: Bloomberg, Barclays Research

Portugal's re-attainment of an IG rating in 2017 (having lost it amidst the euro area debt crisis) provides an instructive case study in terms of market impact (Figure 24). On 15 September 2017, S&P upgraded Portugal from BB+ to BBB-. This came as something of a positive surprise to the market, given that S&P's outlook on the rating was kept at stable at the preceding review in March: as such, the upgrade catalysed a c.40bp tightening of 10y Portuguese spreads vs Spain. On 15 December 2017, Portugal also attained an IG rating with Fitch: this added to positive sentiment on PGBs, with 10y Portugal-Spain spreads tightening c.10bp over that month.

More importantly, however, the spread had tightened by a further c.40bp in the interim, which we think likely indicates markets pricing in index inclusion. In total, over the second half of 2017, 10y Portugal-Spain spreads tightened by c.100bp against the backdrop of the rating upgrades, with broader peripheral spreads (eg, 10y Spain vs Germany) broadly little-changed over this period. We see potential for Greece to follow a similar broad template and view PGBs as a potentially more appropriate long-term benchmark for GGBs (rather than BTPs). In this respect, upon attainment of an IG rating, we think GGBs could benefit from a meaningful scarcity effect given the relatively small free-float of the GGB market (not dissimilar to the PGB market, but in stark contrast to the Italian bond market, Figure 25). Furthermore, while QT is likely to pose a significant headwind for BTPs in particular in coming months/years, this will not

be the case to a meaningful extent for GGBs (given the absence of Greek bond holdings in the ECB's APP portfolio). All in all, therefore, we see ample medium-term room for further relative outperformance of GGBs in anticipation of, and in response to, attainment of IG status in the coming years.

FIGURE 24. Portugal re-attained IG ratings with S&P/Fitch in September/December 2017, encouraging significant relative outperformance of PGBs

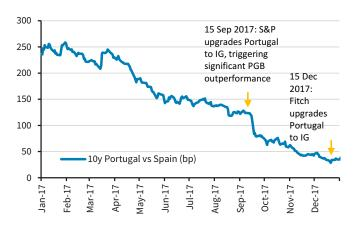
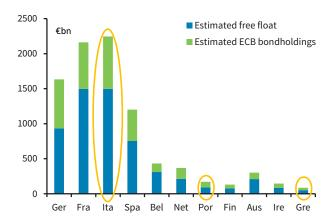


FIGURE 25. We think GGBs can benefit from a meaningful scarcity premium upon attainment of IG status, similar to PGBs but in contrast to Italian bonds



Source: Bloomberg, ECB, Barclays Research

Source: Bloomberg, S&P, Fitch, Barclays Research

### **Equities: Small but strong**

Emmanuel Cau

Greece is part of the MSCI EM index, liquidity is tight and stocks highly concentrated in domestically exposed sectors like Financials.

However, the Greek equity market has been on a steady uptrend over the past 12 months, outperforming MSCI Europe by nearly 20%. Near-term political uncertainty may cause some volatility, as the main Greek index (up 20% YTD) does not seem particularly worried about tail risks. However, if Greece is indeed about to enter a new megacycle, as discussed above, its equity market would likely benefit, in our view.

FIGURE 26. Greek equities have been on a steady uptrend over the last two years



FIGURE 27. Greek equity market is highly concentrated in Financials/Value

Name	Sector Name	Style	Weight In Market MSCI cap		
	Sector Hume	Otyte	Greece	(\$bn)	
Greek Org Of Football	C Disc	В	13.2	6.6	
Hellenic Telecom.Org.	Comm Svcs	G	11.3	6.4	
Eurobank Hlds	Financials	V	14.2	5.9	
National Bk.Of Greece	Financials	V	11.1	5.3	
Mytilineos	Industrials	G	11.3	4.0	
Public Power	Utilities	G	7.0	3.5	
Jumbo	C Disc	V	10.3	3.4	
Alpha Services & Hlds	Financials	V	10.8	3.1	
Motor Oil	Energy	V	5.6	2.7	
Terna Energy	Utilities	G	5.0	2.5	
Total			100	43.3	
		Value weight	59		
		Growth weight	41		

Source: Refinitiv, Barclays Research

Data as of 10 May 2023 Source: Refinitiv, MSCI, Barclays Research

First, the prospects of a stronger economy and continuation of structural reforms under a business friendly administration would certainly bode well for the Greek equity market, given its bias to Financials and domestic cyclicals. We note that EPS revisions for Greek companies have been stronger than for European ones on average over the past few months, which likely explains some of the strong performance.

Second, Greece is a key beneficiary of fiscal transfers within the euro area. This will likely continue to boost both domestic and foreign investment if the country sticks to its reformist agenda, in our view. More broadly, political stability, willingness to engage in structural reforms and more alignment with EC prerogatives should benefit the entire peripheral region and contribute to narrowing the gap with the core.

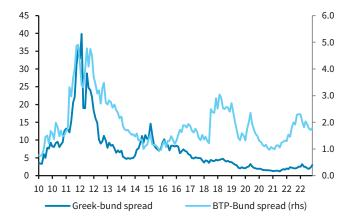
Despite the sharp tightening in ECB policy in recent months, peripheral spreads, and the euro, have remained well behaved, suggesting that the region may have finally moved on from the debt crisis of the last decade.

FIGURE 28. Greek EPS revisions have been strong ...



Source: IBES, Refinitiv, Barclays Research

FIGURE 29. ... while peripheral spreads have settled



Source: Refinitiv, Barclays Research

# Credit: Long-risk views on sovereign best expressed in CDS, in particular in shorter tenors

Soren Willemann

Greece CDS and cash spreads generally exhibit a fairly strong correlation. Currently (Figure 30), 5yr CDS is at the wider end of 5yr cash (ASW) relative to history. Also looking across European sovereigns, Greece CDS-cash basis looks high - both on an absolute basis but equally relative to 3yr ranges (Figure 31).

As such, to express a positive view on Greece, selling protection rather than buying bonds appears more attractive, in general.

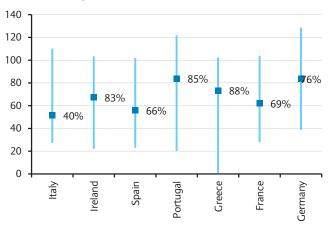
FIGURE 30. Greece 5yr CDS and 5yr ASW have been rangebound lately, with the CDS-cash basis higher than longer-term trends...



5yr CDS-cash basis of \$CDS and constant-maturity 5yr ASW spreads.

Source: Barclays Research

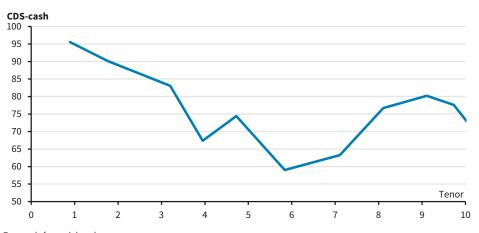
FIGURE 31. ... and looking across sovereigns, 5yr CDS-cash basis for Greece is at the higher end on a percentile basis and in absolute



5yr CDS-cash basis of \$CDS and constant-maturity 5yr ASW spreads. Ranges since Jun-2020. Current levels and percentiles shown Source: Barclays Research

Looking across tenors (Figure 32), the CDS-cash basis for Greece is most positive in the short end (1-2yrs), with 5yr CDS-cash basis near the lowest while longer-dated (10yr) CDS-cash basis is higher. This implies that short-dated CDS is the best place to express long-risk views on Greece, compared to bonds.

FIGURE 32. CDS-cash basis across the curve for Greece is most positive for shorter dates, lowest around 5yr, and higher again for longer tenors



Z-spreads for cash bonds Source: Barclays Research

#### Analyst(s) Certification(s):

In relation to our respective sections we, Soren Willemann, Emmanuel Cau, CFA, Max Kitson, Silvia Ardagna, Themistoklis Fiotakis and Lefteris Farmakis, hereby certify (1) that the views expressed in this research report accurately reflect our personal views about any or all of the subject securities or issuers referred to in this research report and (2) no part of our compensation was, is or will be directly or indirectly related to the specific recommendations or views expressed in this research report.

#### **EQUITY: IMPORTANT DISCLOSURES**

Barclays Research is produced by the Investment Bank of Barclays Bank PLC and its affiliates (collectively and each individually, "Barclays"). All authors contributing to this research report are Research Analysts unless otherwise indicated. The publication date at the top of the report reflects the local time where the report was produced and may differ from the release date provided in GMT.

#### **Availability of Disclosures:**

Where any companies are the subject of this research report, for current important disclosures regarding those companies please refer to https://publicresearch.barclays.com or alternatively send a written request to: Barclays Research Compliance, 745 Seventh Avenue, 13th Floor, New York, NY 10019 or call +1-212-526-1072.

The analysts responsible for preparing this research report have received compensation based upon various factors including the firm's total revenues, a portion of which is generated by investment banking activities, the profitability and revenues of the Markets business and the potential interest of the firm's investing clients in research with respect to the asset class covered by the analyst.

Research analysts employed outside the US by affiliates of Barclays Capital Inc. are not registered/qualified as research analysts with FINRA. Such non-US research analysts may not be associated persons of Barclays Capital Inc., which is a FINRA member, and therefore may not be subject to FINRA Rule 2241 restrictions on communications with a subject company, public appearances and trading securities held by a research analyst's account.

Analysts regularly conduct site visits to view the material operations of covered companies, but Barclays policy prohibits them from accepting payment or reimbursement by any covered company of their travel expenses for such visits.

Barclays Research Department produces various types of research including, but not limited to, fundamental analysis, equity-linked analysis, quantitative analysis, and trade ideas. Recommendations contained in one type of Barclays Research may differ from those contained in other types of Barclays Research, whether as a result of differing time horizons, methodologies, or otherwise.

In order to access Barclays Statement regarding Research Dissemination Policies and Procedures, please refer to https://publicresearch.barcap.com/S/RD.htm. In order to access Barclays Research Conflict Management Policy Statement, please refer to: https://publicresearch.barcap.com/S/CM.htm.

#### Risk Disclosure(s)

Master limited partnerships (MLPs) are pass-through entities structured as publicly listed partnerships. For tax purposes, distributions to MLP unit holders may be treated as a return of principal. Investors should consult their own tax advisors before investing in MLP units.

#### Disclosure(s) regarding Information Sources

Copyright © (2023) Sustainalytics. Sustainalytics retains ownership and all intellectual property rights in its proprietary information and data that may be included in this report. Any Sustainalytics' information and data included herein may not be copied or redistributed, is intended for informational purposes only, does not constitute investment advice and is not warranted to be complete, timely and accurate. Sustainalytics' information and data is subject to conditions available at https://www.sustainalytics.com/legal-disclaimers/

Bloomberg® is a trademark and service mark of Bloomberg Finance L.P. and its affiliates (collectively "Bloomberg") and the Bloomberg Indices are trademarks of Bloomberg or Bloomberg's licensors own all proprietary rights in the Bloomberg Indices. Bloomberg does not approve or endorse this material, or guarantee the accuracy or completeness of any information herein, or make any warranty, express or implied, as to the results to be obtained therefrom and, to the maximum extent allowed by law, Bloomberg shall have no liability or responsibility for injury or damages arising in connection therewith.

#### **Distribution of Ratings:**

Barclays Equity Research has 1753 companies under coverage.

49% have been assigned an Overweight rating which, for purposes of mandatory regulatory disclosures, is classified as a Buy rating; 47% of companies with this rating are investment banking clients of the Firm; 68% of the issuers with this rating have received financial services from the Firm.

35% have been assigned an Equal Weight rating which, for purposes of mandatory regulatory disclosures, is classified as a Hold rating; 40% of companies with this rating are investment banking clients of the Firm; 64% of the issuers with this rating have received financial services from the Firm.

15% have been assigned an Underweight rating which, for purposes of mandatory regulatory disclosures, is classified as a Sell rating; 27% of companies with this rating are investment banking clients of the Firm; 51% of the issuers with this rating have received financial services from the Firm.

#### Types of investment recommendations produced by Barclays Equity Research:

In addition to any ratings assigned under Barclays' formal rating systems, this publication may contain investment recommendations in the form of trade ideas, thematic screens, scorecards or portfolio recommendations that have been produced by analysts within Equity Research. Any such investment recommendations shall remain open until they are subsequently amended, rebalanced or closed in a future research report.

Barclays may also re-distribute equity research reports produced by third-party research providers that contain recommendations that differ from and/or conflict with those published by Barclays' Equity Research Department.

#### Disclosure of other investment recommendations produced by Barclays Equity Research:

Barclays Equity Research may have published other investment recommendations in respect of the same securities/instruments recommended in this research report during the preceding 12 months. To view all investment recommendations published by Barclays Equity Research in the preceding 12 months please refer to https://live.barcap.com/go/research/Recommendations.

#### Legal entities involved in producing Barclays Research:

Barclays Bank PLC (Barclays, UK)

Barclays Capital Inc. (BCI, US)

Barclays Bank Ireland PLC, Frankfurt Branch (BBI, Frankfurt)

Barclays Bank Ireland PLC, Paris Branch (BBI, Paris)

Barclays Bank Ireland PLC, Milan Branch (BBI, Milan)

Barclays Securities Japan Limited (BSJL, Japan)

Barclays Bank PLC, Hong Kong Branch (Barclays Bank, Hong Kong)

Barclays Capital Canada Inc. (BCCI, Canada)

Barclays Bank Mexico, S.A. (BBMX, Mexico)

Barclays Capital Casa de Bolsa, S.A. de C.V. (BCCB, Mexico)

Barclays Securities (India) Private Limited (BSIPL, India)

Barclays Bank PLC, India Branch (Barclays Bank, India)

Barclays Bank PLC, Singapore Branch (Barclays Bank, Singapore)

Barclays Bank PLC, DIFC Branch (Barclays Bank, DIFC)

#### FICC: IMPORTANT DISCLOSURES

Barclays Research is produced by the Investment Bank of Barclays Bank PLC and its affiliates (collectively and each individually, "Barclays").

All authors contributing to this research report are Research Analysts unless otherwise indicated. The publication date at the top of the report reflects the local time where the report was produced and may differ from the release date provided in GMT.

#### **Availability of Disclosures:**

For current important disclosures regarding any issuers which are the subject of this research report please refer to https://publicresearch.barclays.com or alternatively send a written request to: Barclays Research Compliance, 745 Seventh Avenue, 13th Floor, New York, NY 10019 or call +1-212-526-1072.

Barclays Capital Inc. and/or one of its affiliates does and seeks to do business with companies covered in its research reports. As a result, investors should be aware that Barclays may have a conflict of interest that could affect the objectivity of this report. Barclays Capital Inc. and/or one of its affiliates regularly trades, generally deals as principal and generally provides liquidity (as market maker or otherwise) in the debt securities that are the subject of this research report (and related derivatives thereof). Barclays trading desks may have either a long and / or short position in such securities, other financial instruments and / or derivatives, which may pose a conflict with the interests of investing customers. Where permitted and subject to appropriate information barrier restrictions, Barclays fixed income research analysts regularly interact with its trading desk personnel regarding current market conditions and prices. Barclays fixed income research analysts receive compensation based on various factors including, but not limited to, the quality of their work, the overall performance of the firm (including the profitability of the Investment Banking Department), the profitability and revenues of the Markets business and the potential interest of the firm's investing clients in research with respect to the asset class covered by the analyst. To the extent that any historical pricing information was obtained from Barclays trading desks, the firm makes no representation that it is accurate or complete. All levels, prices and spreads are historical and do not necessarily represent current market levels, prices or spreads, some or all of which may have changed since the publication of this document. Barclays Research Department produces various types of research including, but not limited to, fundamental analysis, equity-linked analysis, quantitative analysis, and trade ideas. Recommendations and trade ideas contained in one type of Barclays Research may differ from those contained in other type

In order to access Barclays Statement regarding Research Dissemination Policies and Procedures, please refer to https://publicresearch.barcap.com/S/RD.htm. In order to access Barclays Research Conflict Management Policy Statement, please refer to: https://publicresearch.barcap.com/S/CM.htm.

#### **Disclosure(s) regarding Information Sources**

Copyright © (2023) Sustainalytics. Sustainalytics retains ownership and all intellectual property rights in its proprietary information and data that may be included in this report. Any Sustainalytics' information and data included herein may not be copied or redistributed, is intended for informational purposes only, does not constitute investment advice and is not warranted to be complete, timely and accurate. Sustainalytics' information and data is subject to conditions available at https://www.sustainalytics.com/legal-disclaimers/

Bloomberg® is a trademark and service mark of Bloomberg Finance L.P. and its affiliates (collectively "Bloomberg") and the Bloomberg Indices are trademarks of Bloomberg. Bloomberg or Bloomberg's licensors own all proprietary rights in the Bloomberg Indices. Bloomberg does not approve or endorse this material, or guarantee the accuracy or completeness of any information herein, or make any warranty, express or implied, as to the results to be obtained therefrom and, to the maximum extent allowed by law, Bloomberg shall have no liability or responsibility for injury or damages arising in connection therewith.

#### Types of investment recommendations produced by Barclays FICC Research:

In addition to any ratings assigned under Barclays' formal rating systems, this publication may contain investment recommendations in the form of trade ideas, thematic screens, scorecards or portfolio recommendations that have been produced by analysts in FICC Research. Any such investment recommendations produced by non-Credit Research teams shall remain open until they are subsequently amended, rebalanced or closed in a future research report. Any such investment recommendations produced by the Credit Research teams are valid at current market conditions and may not be otherwise relied upon.

#### Disclosure of other investment recommendations produced by Barclays FICC Research:

Barclays FICC Research may have published other investment recommendations in respect of the same securities/instruments recommended in this research report during the preceding 12 months. To view all investment recommendations published by Barclays FICC Research in the preceding 12 months please refer to https://live.barcap.com/go/research/Recommendations.

Barclays does not assign ratings to asset backed securities. Barclays Capital Inc. and/or one of its affiliates may have acted as an underwriter for public offerings of any asset backed securities that are otherwise recommended in trade ideas contained within its securitised research reports.

#### Legal entities involved in producing Barclays Research:

Barclays Bank PLC (Barclays, UK)

Barclays Capital Inc. (BCI, US)

Barclays Bank Ireland PLC, Frankfurt Branch (BBI, Frankfurt)

Barclays Bank Ireland PLC, Paris Branch (BBI, Paris)

Barclays Bank Ireland PLC, Milan Branch (BBI, Milan)

Barclays Securities Japan Limited (BSJL, Japan)

Barclays Bank PLC, Hong Kong Branch (Barclays Bank, Hong Kong)

Barclays Capital Canada Inc. (BCCI, Canada)

Barclays Bank Mexico, S.A. (BBMX, Mexico)

Barclays Capital Casa de Bolsa, S.A. de C.V. (BCCB, Mexico)

Barclays Securities (India) Private Limited (BSIPL, India)

Barclays Bank PLC, India Branch (Barclays Bank, India)

Barclays Bank PLC, Singapore Branch (Barclays Bank, Singapore)

Barclays Bank PLC, DIFC Branch (Barclays Bank, DIFC)

#### Disclaimer

This publication has been produced by Barclays Research Department in the Investment Bank of Barclays Bank PLC and/or one or more of its affiliates (collectively and each individually, "Barclays").

It has been prepared for institutional investors and not for retail investors. It has been distributed by one or more Barclays affiliated legal entities listed below or by an independent and non-affiliated third-party entity (as may be communicated to you by such third-party entity in its communications with you). It is provided for information purposes only, and Barclays makes no express or implied warranties, and expressly disclaims all warranties of merchantability or fitness for a particular purpose or use with respect to any data included in this publication. To the extent that this publication states on the front page that it is intended for institutional investors and is not subject to all of the independence and disclosure standards applicable to debt research reports prepared for retail investors under U.S. FINRA Rule 2242, it is an "institutional debt research report" and distribution to retail investors is strictly prohibited. Barclays also distributes such institutional debt research reports to various issuers, media, regulatory and academic organisations for their own internal informational news gathering, regulatory or academic purposes and not for the purpose of making investment decisions regarding any debt securities. Media organisations are prohibited from re-publishing any opinion or recommendation concerning a debt issuer or debt security contained in any Barclays institutional debt research report. Any such recipients that do not want to continue receiving Barclays institutional debt research reports should contact debtresearch@barclays.com. Unless clients have agreed to receive "institutional debt research reports" as required by US FINRA Rule 2242, they will not receive any such reports that may be co-authored by non-debt research analysts. Eligible clients may get access to such cross asset reports by contacting debtresearch@barclays.com. Barclays will not treat unauthorized recipients of this report as its clients and accepts no liability for use by them of the contents which may not be

Without limiting any of the foregoing and to the extent permitted by law, in no event shall Barclays, nor any affiliate, nor any of their respective officers, directors, partners, or employees have any liability for (a) any special, punitive, indirect, or consequential damages; or (b) any lost profits, lost revenue, loss of anticipated savings or loss of opportunity or other financial loss, even if notified of the possibility of such damages, arising from any use of this publication or its contents.

Other than disclosures relating to Barclays, the information contained in this publication has been obtained from sources that Barclays Research believes to be reliable, but Barclays does not represent or warrant that it is accurate or complete. Appearances by Third-Party Speakers: Any views or opinions expressed by third-party speakers during this event are solely those of the speaker and do not represent the views or opinions of Barclays. Barclays is not responsible for, and makes no warranties whatsoever as to, the information or opinions contained in any written, electronic, audio or video presentations by any third-party speakers at the event ("Third-Party Content"). Any such Third-Party Content has not been adopted or endorsed by Barclays and does not represent the views or opinions of Barclays. Third-Party Content is provided for information purposes only and has not been independently verified by Barclays for its accuracy or completeness.

The views in this publication are solely and exclusively those of the authoring analyst(s) and are subject to change, and Barclays Research has no obligation to update its opinions or the information in this publication. Unless otherwise disclosed herein, the analysts who authored this report have not received any compensation from the subject companies in the past 12 months. If this publication contains recommendations, they are general recommendations that were prepared independently of any other interests, including those of Barclays and/or its affiliates, and/or the subject companies. This publication does not contain personal investment recommendations or investment advice or take into account the individual financial circumstances or investment objectives of the clients who receive it. Barclays is not a fiduciary to any recipient of this publication. The securities and other investments discussed herein may not be suitable for all investors and may not be available for purchase in all jurisdictions. The United States imposed sanctions on certain Chinese companies (https://home.treasury.gov/policy-issues/financial-sanctions/sanctions-programs-and-country-information/chinese-military-companies-sanctions), which may restrict U.S. persons from purchasing securities issued by those companies. Investors must independently evaluate the merits and risks of the investments discussed herein, including any sanctions restrictions that may apply, consult any

independent advisors they believe necessary, and exercise independent judgment with regard to any investment decision. The value of and income from any investment may fluctuate from day to day as a result of changes in relevant economic markets (including changes in market liquidity). The information herein is not intended to predict actual results, which may differ substantially from those reflected. Past performance is not necessarily indicative of future results. The information provided does not constitute a financial benchmark and should not be used as a submission or contribution of input data for the purposes of determining a financial benchmark.

This publication is not investment company sales literature as defined by Section 270.24(b) of the US Investment Company Act of 1940, nor is it intended to constitute an offer, promotion or recommendation of, and should not be viewed as marketing (including, without limitation, for the purposes of the UK Alternative Investment Fund Managers Regulations 2013 (SI 2013/1773) or AIFMD (Directive 2011/61)) or pre-marketing (including, without limitation, for the purposes of Directive (EU) 2019/1160) of the securities, products or issuers that are the subject of this report.

**Third Party Distribution:** Any views expressed in this communication are solely those of Barclays and have not been adopted or endorsed by any third party distributor.

**United Kingdom:** This document is being distributed (1) only by or with the approval of an authorised person (Barclays Bank PLC) or (2) to, and is directed at (a) persons in the United Kingdom having professional experience in matters relating to investments and who fall within the definition of "investment professionals" in Article 19(5) of the Financial Services and Markets Act 2000 (Financial Promotion) Order 2005 (the "Order"); or (b) high net worth companies, unincorporated associations and partnerships and trustees of high value trusts as described in Article 49(2) of the Order; or (c) other persons to whom it may otherwise lawfully be communicated (all such persons being "Relevant Persons"). Any investment or investment activity to which this communication relates is only available to and will only be engaged in with Relevant Persons. Any other persons who receive this communication should not rely on or act upon it. Barclays Bank PLC is authorised by the Prudential Regulation Authority and regulated by the Financial Conduct Authority and the Prudential Regulation Authority and is a member of the London Stock Exchange.

**European Economic Area ("EEA"):** This material is being distributed to any "Authorised User" located in a Restricted EEA Country by Barclays Bank Ireland PLC. The Restricted EEA Countries are Austria, Bulgaria, Estonia, Finland, Hungary, Iceland, Liechtenstein, Lithuania, Luxembourg, Malta, Portugal, Romania, Slovakia and Slovenia. For any other "Authorised User" located in a country of the European Economic Area, this material is being distributed by Barclays Bank PLC. Barclays Bank Ireland PLC is a bank authorised by the Central Bank of Ireland whose registered office is at 1 Molesworth Street, Dublin 2, Ireland. Barclays Bank PLC is not registered in France with the Autorité des marchés financiers or the Autorité de contrôle prudentiel. Authorised User means each individual associated with the Client who is notified by the Client to Barclays and authorised to use the Research Services. The Restricted EEA Countries will be amended if required.

**Finland:** Notwithstanding Finland's status as a Restricted EEA Country, Research Services may also be provided by Barclays Bank PLC where permitted by the terms of its cross-border license.

Americas: The Investment Bank of Barclays Bank PLC undertakes U.S. securities business in the name of its wholly owned subsidiary Barclays Capital Inc., a FINRA and SIPC member. Barclays Capital Inc., a U.S. registered broker/dealer, is distributing this material in the United States and, in connection therewith accepts responsibility for its contents. Any U.S. person wishing to effect a transaction in any security discussed herein should do so only by contacting a representative of Barclays Capital Inc. in the U.S. at 745 Seventh Avenue, New York, New York 10019.

Non-U.S. persons should contact and execute transactions through a Barclays Bank PLC branch or affiliate in their home jurisdiction unless local regulations permit otherwise.

This material is distributed in Canada by Barclays Capital Canada Inc., a registered investment dealer, a Dealer Member of IIROC (www.iiroc.ca), and a Member of the Canadian Investor Protection Fund (CIPF).

This material is distributed in Mexico by Barclays Bank Mexico, S.A. and/or Barclays Capital Casa de Bolsa, S.A. de C.V. This material is distributed in the Cayman Islands and in the Bahamas by Barclays Capital Inc., which it is not licensed or registered to conduct and does not conduct business in, from or within those jurisdictions and has not filed this material with any regulatory body in those jurisdictions.

**Japan:** This material is being distributed to institutional investors in Japan by Barclays Securities Japan Limited. Barclays Securities Japan Limited is a joint-stock company incorporated in Japan with registered office of 6-10-1 Roppongi, Minato-ku, Tokyo 106-6131, Japan. It is a subsidiary of Barclays Bank PLC and a registered financial instruments firm regulated by the Financial Services Agency of Japan. Registered Number: Kanto Zaimukyokucho (kinsho) No. 143

**Asia Pacific (excluding Japan):** Barclays Bank PLC, Hong Kong Branch is distributing this material in Hong Kong as an authorised institution regulated by the Hong Kong Monetary Authority. Registered Office: 41/F, Cheung Kong Center, 2 Queen's Road Central, Hong Kong.

All Indian securities-related research and other equity research produced by Barclays' Investment Bank are distributed in India by Barclays Securities (India) Private Limited (BSIPL). BSIPL is a company incorporated under the Companies Act, 1956 having CIN U67120MH2006PTC161063. BSIPL is registered and regulated by the Securities and Exchange Board of India (SEBI) as a Research Analyst: INH000001519; Portfolio Manager INP000002585; Stock Broker INZ000269539 (member of NSE and BSE); Depository Participant with the National Securities & Depositories Limited (NSDL): DP ID: IN-DP-NSDL-299-2008; Investment Adviser: INA000000391. BSIPL is also registered as a Mutual Fund Advisor having AMFI ARN No. 53308. The registered office of BSIPL is at 208, Ceejay House, Shivsagar Estate, Dr. A. Besant Road, Worli, Mumbai – 400 018, India. Telephone No: +91 22 67196363. Fax number: +91 22 67196399. Any other reports produced by Barclays' Investment Bank are distributed in India by Barclays Bank PLC, India Branch, an associate of BSIPL in India that is registered with Reserve Bank of India (RBI) as a Banking Company under the provisions of The Banking Regulation Act, 1949 (Regn No BOM43) and registered with SEBI as Merchant Banker (Regn No INM000002129) and also as Banker to the Issue (Regn No INB100000950). Barclays Investments and Loans (India) Limited, registered with RBI as Non Banking Financial Company (Regn No RBI CoR-07-00258), and Barclays Wealth Trustees (India) Private Limited, registered with Registrar of Companies (CIN U93000MH2008PTC188438), are associates of BSIPL in India that are not authorised to distribute any reports produced by Barclays' Investment Bank.

This material is distributed in Singapore by the Singapore Branch of Barclays Bank PLC, a bank licensed in Singapore by the Monetary Authority of Singapore. For matters in connection with this material, recipients in Singapore may contact the Singapore branch of Barclays Bank PLC, whose registered address is 10 Marina Boulevard, #23-01 Marina Bay Financial Centre Tower 2, Singapore 018983.

This material, where distributed to persons in Australia, is produced or provided by Barclays Bank PLC.

This communication is directed at persons who are a "Wholesale Client" as defined by the Australian Corporations Act 2001.

Please note that the Australian Securities and Investments Commission (ASIC) has provided certain exemptions to Barclays Bank PLC (BBPLC) under paragraph 911A(2)(I) of the Corporations Act 2001 from the requirement to hold an Australian financial services licence (AFSL) in respect of financial services provided to Australian Wholesale Clients, on the basis that BBPLC is authorised by the Prudential Regulation Authority of the United Kingdom (PRA) and regulated by the Financial Conduct Authority (FCA) of the United Kingdom and the PRA under United Kingdom laws. The United Kingdom has laws which differ from Australian laws. To the extent that this communication involves the provision of financial services by BBPLC to Australian Wholesale Clients, BBPLC relies on the relevant exemption from the requirement to hold an AFSL. Accordingly, BBPLC does not hold an AFSL.

This communication may be distributed to you by either: (i) Barclays Bank PLC directly or (ii) Barrenjoey Markets Pty Limited (ACN 636 976 059, "Barrenjoey"), the holder of Australian Financial Services Licence (AFSL) 521800, a non-affiliated third party distributor, where clearly identified to you by Barrenjoey. Barrenjoey is not an agent of Barclays Bank PLC.

This material, where distributed in New Zealand, is produced or provided by Barclays Bank PLC. Barclays Bank PLC is not registered, filed with or approved by any New Zealand regulatory authority. This material is not provided under or in accordance with the Financial Markets Conduct Act of 2013 ("FMCA"), and is not a disclosure document or "financial advice" under the FMCA. This material is distributed to you by either: (i) Barclays Bank PLC directly or (ii) Barrenjoey Markets Pty Limited ("Barrenjoey"), a non-affiliated third party distributor, where clearly identified to you by Barrenjoey. Barrenjoey is not an agent of Barclays Bank PLC. This material may only be distributed to "wholesale investors" that meet the "investment business", "investment activity", "large", or "government agency" criteria specified in Schedule 1 of the FMCA.

Middle East: Nothing herein should be considered investment advice as defined in the Israeli Regulation of Investment Advisory, Investment Marketing and Portfolio Management Law, 1995 ("Advisory Law"). This document is being made to eligible clients (as defined under the Advisory Law) only. Barclays Israeli branch previously held an investment marketing license with the Israel Securities Authority but it cancelled such license on 30/11/2014 as it solely provides its services to eligible clients pursuant to available exemptions under the Advisory Law, therefore a license with the Israel Securities Authority is not required. Accordingly, Barclays does not maintain an insurance coverage pursuant to the Advisory Law.

This material is distributed in the United Arab Emirates (including the Dubai International Financial Centre) and Qatar by Barclays Bank PLC. Barclays Bank PLC in the Dubai International Financial Centre (Registered No. 0060) is regulated by the Dubai Financial Services Authority (DFSA). Principal place of business in the Dubai International Financial Centre: The Gate Village, Building 4, Level 4, PO Box 506504, Dubai, United Arab Emirates. Barclays Bank PLC-DIFC Branch, may only undertake the financial services activities that fall within the scope of its existing DFSA licence. Related financial products or services are only available to Professional Clients, as defined by the Dubai Financial Services Authority. Barclays Bank PLC in the UAE is regulated by the Central Bank of the UAE and is licensed to conduct business activities as a branch of a commercial bank incorporated outside the UAE in Dubai (Licence No.: 13/1844/2008, Registered Office: Building No. 6, Burj Dubai Business Hub, Sheikh Zayed Road, Dubai City) and Abu Dhabi (Licence No.: 13/952/2008, Registered Office: Al Jazira Towers, Hamdan Street, PO Box 2734, Abu Dhabi). This material does not constitute or form part of any offer to issue or sell, or any solicitation of any offer to subscribe for or purchase, any securities or investment products in the UAE (including the Dubai International Financial Centre) and accordingly should not be construed as such. Furthermore, this information is being made available on the basis that the recipient acknowledges and understands that the entities and securities to which it may relate have not been approved, licensed by or registered with the UAE Central Bank, the Dubai Financial Services Authority or any other relevant licensing authority or governmental agency in the UAE. The content of this report has not been approved by or filed with the UAE Central Bank or Dubai Financial Services Authority, Barclays Bank PLC in the Qatar Financial Centre (Registered No. 00018) is authorised by the Qatar Financial Centre Regulatory Authority (QFCRA). Barclays Bank PLC-QFC Branch may only undertake the regulated activities that fall within the scope of its existing QFCRA licence. Principal place of business in Qatar: Qatar Financial Centre, Office 1002, 10th Floor, QFC Tower, Diplomatic Area, West Bay, PO Box 15891, Doha, Qatar. Related financial products or services are only available to Business Customers as defined by the Qatar Financial Centre Regulatory Authority.

**Russia:** This material is not intended for investors who are not Qualified Investors according to the laws of the Russian Federation as it might contain information about or description of the features of financial instruments not admitted for public offering and/or circulation in the Russian Federation and thus not eligible for non-Qualified Investors. If you are not a Qualified Investor according to the laws of the Russian Federation, please dispose of any copy of this material in your possession.

**IRS Circular 230 Prepared Materials Disclaimer:** Barclays does not provide tax advice and nothing contained herein should be construed to be tax advice. Please be advised that any discussion of U.S. tax matters contained herein (including any attachments) (i) is not intended or written to be used, and cannot be used, by you for the purpose of avoiding U.S. tax-related penalties; and (ii) was written to support the promotion or marketing of the transactions or other matters addressed herein. Accordingly, you should seek advice based on your particular circumstances from an independent tax advisor.

© Copyright Barclays Bank PLC (2023). All rights reserved. No part of this publication may be reproduced or redistributed in any manner without the prior written permission of Barclays. Barclays Bank PLC is registered in England No. 1026167. Registered office 1 Churchill Place, London, E14 5HP. Additional information regarding this publication will be furnished upon request.

BRCF2242